MANSFIELD® LOWE'S



AVA™ 3260

60" x 32" x 25-1/4", Acrylic, Swirl-Way® Bath

FEATURES

- · High gloss, easy-to-clean acrylic with fiberglass reinforcement
- · Standard bathtub provides a simple and relaxing soak
- · Oval model with end drain (left- or right-hand installation)
- · Pre-leveled legs for easy installation
- · Linear waste and overflow included
- · Spacious bathing well designed for one-person comfort
- · 10-year limited warranty on acrylic
- · Installation: Drop-In
- · Available in White



COMPONENTS

MODEL #	DESCRIPTION	CODES/STANDARDS	
5543550000	60' x 32' x 25-1/4' Oval Swirl-Way® Bathtub. Drain not included.	U _P C ®	
ACCESSORIES			
CAB-	Cable Overflow Drain (White — 1330, Chrome — 1335, Everbrass — 1336, Brushed Nickel — 1337, Oil Rubbed Bronze — 1338, Matte Black — 1339)		
TIP-	Tip Toe Overflow Drain (Chrome — 1335, Everbrass — 1336, Brushed Nickel — 1337, Oil Rubbed Bronze — 1338, Matte Black — 1339)		
SWAPOO	Nailing Flange Kit (includes 14' PVC nailing flange, tacky tape and installation instructions)		



MANSFIELD® | LOWE'S



AVA™ 3260

60" x 32" x 25-1/4", Acrylic, Swirl-Way® Bath

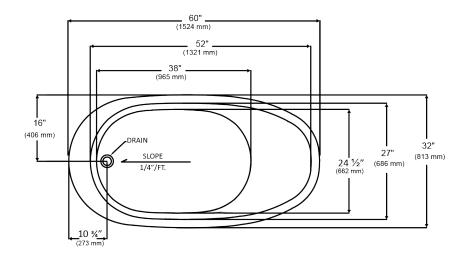
SPECIFICATIONS

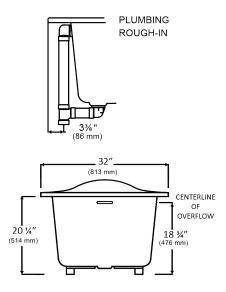
MATERIAL	Acrylic, fiberglass reinforced
CONSTRUCTION	Self contained bathtub mounted on a pre-leveled base.
WATER CAPACITY	40 gal. (min.) / 52 gal. (max)

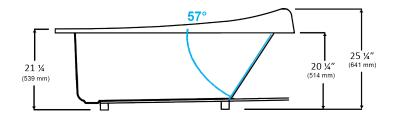
SOAKING DEPTH	14-1/4'
FLOOR LOADING WEIGHT	47 lbs. sq.ft.
SHIPPING WEIGHT	130 lbs. (59 kg)
WARRANTY	Acrylic - 10-Year

TECHNICAL INFORMATION

Note: these dimensions are nominal and subject to change without notice.







NOTES:

- 1. Measurements may vary 1/4" (+/-)
- 2. Removable apron is not available for this unit.
- 3. These dimensions are nominal and subject to change without notice.

