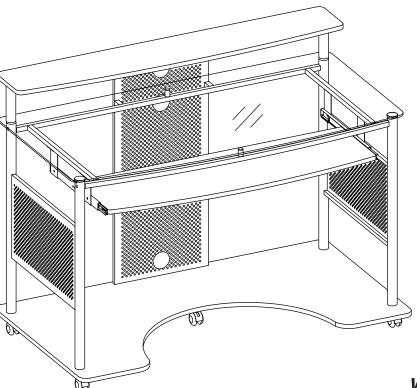




VSN4826D VISION DESK OPERATING INSTRUCTIONS



WARNING

- 1. Use this product only one person at a time.
- Do not use this product unless all bolts screws and knobs are securely tightened.
- 3. Check that all bolts screws and knobs are tight every three months or as needed.
- 4. Do not overturn back tilt knob when decreasing tension.
- 5. Dispose of packing material properly. Do not use plastic cover as head covering. It may cause suffocation.
- 6. Do not use product as a stepladder.
- 7. Use this product for its intended purpose only.
- 8. Use mild detergent only for cleaning.

OSP FURNITURE LIMITED PRODUCT WARRANTY Design Lab Products

- 3 years on gaming desks and chairs
- Upholstery is not warranted against routine scratching and scuffing

*All warranties are limited to the original purchaser for normal commercial usage defined as a standard forty hour work week by persons weighing 250 lbs. or less. This warranty will not cover labor, freight or damage from misuse, abuse, negligence, alteration, accident, vandalism, rusting, acts of nature or any other event beyond the control of Office Star Products. The warranty does not cover cosmetic damage that may result from normal use. Liability for incidental or consequential damages is excluded. The user assumes all risk of injury resulting from use of this product. When usage is more than 40 hours per week, a two year warranty on all parts applies. Fabric and foam is warranted for one year. This warranty gives you specific legal rights, and you may also have other rights which vary from state to state.

It is the customer's responsibility to prepay freight on any components returned to the factory. Return freight on components covered by warranty will be paid by Office Star Products.

Our quality standards are among the highest in the industry. Sometimes, no matter how hard we try, there are times when parts are damaged or missing. Our Parts Department will do everything possible to promptly remedy the problem. Contact us via e-mail **parts@officestar.net**, by Fax 1-909-930-5629, or toll free parts number 1-800-950-7262, Monday through Friday 8:00 a.m. - 5:00 p.m. Pacific Time.



© Office Star Products April 2020

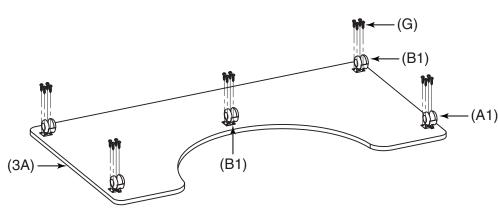


VSN4826D VISION DESK ASSEMBLY INSTRUCTIONS

DESIGNAD By OSP FURNITURE**

VSN4826D VISION DESK ASSEMBLY INSTRUCTIONS

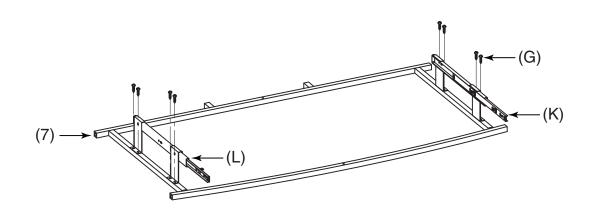
STEP 1



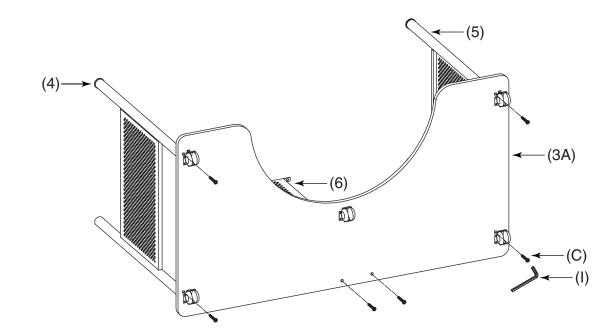
PART Q	TY
1. Top Panel	.1
2. Glass Shelf	.1
3A. Bottom Shelf	.1
4. Left Frame	.1
5. Right Frame	.1
6. Back Panel	1
7. Middle Frame	.1
8. Keyboard Shelf	.1
9. Support Tube	

HARDWARE	QTY
A1. Locking Caster	2
B1. Non-Locking Caster	3
C. Bolt (M6 x 45mm)	12
D. Bolt (M6 x 25mm)	4
E. Bolt (M6 x 12mm)	
F. Machine Screw (M4.5 x 12mm)	
G.Wood Screw (M4 x 12mm)	32
H. Washer	
I. Allen Wrench	1
J. Spacer	2
K. Left Glide	1
L. Right Glide	1
,	

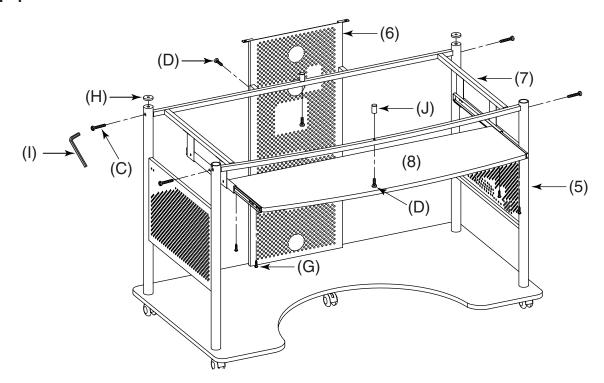
STEP 2



STEP 3



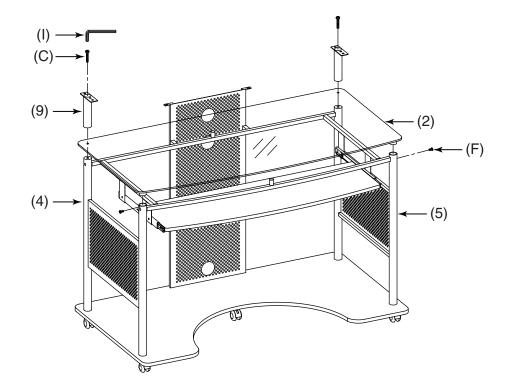
STEP 4





VSN4826D VISION DESK ASSEMBLY INSTRUCTIONS

STEP 5



STEP 6

