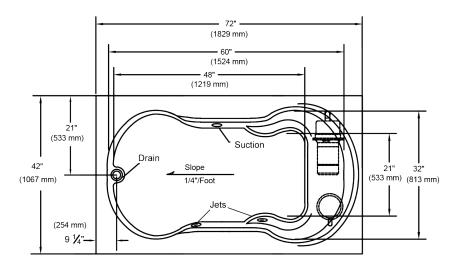
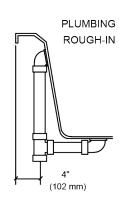
## **MANSFIELD®**

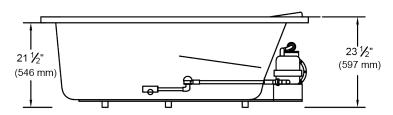
## Hampton™ R 72" x 42" x 24"

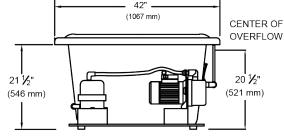
## Swirl-way<sup>®</sup> MicroDerm<sup>™</sup> Therapeutic Bath





PUMP LOCATION SHOWN FOR CLARITY. AVAILABLE AS STANDARD ONLY





Rough-in measurements may vary 1/4" (+/-) These dimensions are nominal and subject to change without notice

SPECIFICATIONS			
Specification	Description	Specification	Description
Construction	Self-contained, pre-plumbed bath system mounted on a pre-leveled base	Water Capacity	60 gal. (min) 80 gal. (max)
Number of Ports	1	Shipping Weight	175 lbs.
Pump Motor	120V, 10 Amp, 60 Hz; Thermally protected	Floor Loading Weight	47 lbs. / sq.ft
Electrical Requirements	One 120V, 20 amp GFCI dedicated circuit.	On/Off Control	Single button electronic control with twenty (20) minute timer
Material	Acrylic, fiberglass reinforced	Warranty	Limited Ten Year







